

X-SW DATA SHEET

Soft washer fastener





X-SW Soft washer

Product data

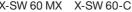
Product description

X-SW 30 MX X-SW 30-C





X-SW 60 MX X-SW 60-C







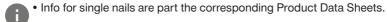
- Bearing surface engineered for better clamping of thin membranes
- Helps to prevent tearing or ripping of thin or soft membranes
- Soft washer conforms to uneven surfaces
- 30 mm soft washer suitable for fastening fabric waterproofing membranes to concrete surfaces
- 60 mm soft washer provides large bearing surface for superior clamping of thin and delicate membranes

Dimensions for plastic elements

Technical drawing	Designation	Diameter	Height	
		d	h	
	X-SW 30 MX,	36 mm	13.8 mm	
	X-SW 30-C 37			
d				
	X-SW 60 MX,	68 mm	15 mm	
	X-SW 60-C 37			
, d				

Dimensions

Technical drawing	Designation	Shank	Head	Shank	Head
	J S S S S S S S S S S S S S S S S S S S	length	length	diameter	diameter
		Ls	L _h	d _s	d _h
d S	X-C 37	37 mm	2 mm	3.5 mm	8 mm
5					
L _h L _s					



Material specification and material properties for plastic elements

Designation	Elements	Material	Color	Others
X-SW 30 MX	Soft washer	PE	Light grey, RAL 7035	
X-SW 60 MX	Soft washer	PE	Light grey, RAL 7035	

Material specification and material properties for steel elements

Designation	Elements	Material	Coating	Minimum	Hardness
				coating	
				thickness	
X-C 37	Nail	Carbon	Zinc	5 μm	56.5 HRC
		steel			



[•] Info for single nails are part of the corresponding Product Data Sheets.

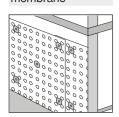
Approvals and certificates						
Authority	Approval / certificate no.	Date of issue	Country of issue			
ITB	AT-15-7696/2016	12/2016	Poland			
Rom. Ministry,	AT 016-01_420-2020	03/2020	Romania			
ICECON						




Not all information presented in this product data sheet might be subject to approval / certificate content. Please refer to approval/certificate for further information.

Applications

Drainage membrane



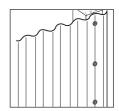
Insulation



Nets, fabric and similar



Plastic sheets







Base materials







Soft concrete

Medium concrete

Tough concrete

Load conditions



Static/ quasi static

Environmental conditions



Dry indoor



- The intended use comprises fastening in dry conditions or temporary outdoor conditions.
- For more details, please refer to following technical document: Hilti Corrosion Handbook.

Fastener program Item no. and description

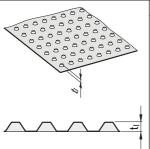
-	T .	
Designation	Item no.	Description
X-SW 30 MX	371370	Soft washer
X-SW 60 MX	371371	Soft washer
X-SW 30-C 37	40614	
X-SW 30-C 47	40615	
X-SW 30-C 62	40616	Soft washer
X-SW 60-C 37	40643	with pre-mounted nail
X-SW 60-C 47	40644	
X-SW 60-C 62	40645	



X-SW Soft washer – Fastening drainage membrane to concrete

Application recommendation

Fastened material propertiesl



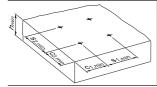
"		
	Fastened material	Drainage membrane
	Fastened material thickness $t_{\scriptscriptstyle \rm I}$	2–10 mm

Fastener positioning in fastened material



• Please consult drainage membrane supplier for data with regard to fastener edge distance, spacing and minimum number of fasteners per m².

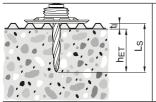
Base material properties and fastener positioning in base material



Base material	Concrete
Base material thickness h _{min}	80 mm
Edge distance c _{1,min,} c _{2,min}	70 mm
Fastener spacing s _{1,min,} s _{2,min}	100 mm

• For more details in relation to base material properties, please refer to the chapter **Fastener selection guide** in the Direct Fastening Technology Manual (DFTM).

Fastener shank length recommendation



For standard fastening:

$$L_s = h_{ET} + t_I$$

Performance data



• Temporary application, no load data required.

Stick rate estimation



Designation	Soft/medium	Tough
	concrete	concrete
X-SW MX + X-X 27 MX	-	70-80 %
X-SW MX + X-C MX	-	_
X-SW MX + X-GN MX	-	_



- The stick rate indicates the percentage of nails that were driven correctly to carry a load.
- Stick rate can vary from the above values depending on job site conditions.

System recommendation



• For more details, please refer to the chapter **Accessories and consumables compatibility** in the Direct Fastening Technology Manual (DFTM).

System recommendation for fastening collated nails with powder-actuated tool

Designation	Powde	Powder-actuated tool			Base r	naterial		
	DX 6 MX	DX 5 MX	DX 460 MX		Soft concrete	Medium concrete	Tough concrete	
X-SW 30, 60 MX + X-X 27 MX								
X-SW 30, 60 MX + X-C 27 to 37 MX								



System recommendation for fastening single nails with powder-actuated tool								
Designation	Powde	er-actua	ted tool		Base r	naterial		
	DX 6 F8	DX 5 F8	DX 460 F8	DX 2	Soft concrete	Medium concrete	Tough concrete	
X-SW 30, 60 MX +								
X-X 27 P8								
X-SW 30, 60 MX + X-C 37 P8								
X-SW 30-C 37, X-SW 60-C 37								

■ = recommended □ = feasible

Cartridge recommendation							
Base material Cartridge color (tool power level)							
	Tool type: Tool type:						
	DX 6 MX	DX 5 MX, DX 460 MX					
	DX 6 F8	DX 5 F8, DX 460 F8, DX 2					
	Cartridge type: 6.8/11 M	Cartridge type: 6.8/11 M					
Soft/medium concrete	titanium ■ (2-4)	yellow <mark></mark> , red ■					
Tough concrete	yellow -, red ■						



- Tool power level adjustment by setting tests on site.
- Start tool energy selection with lowest recommended tool power level.
- Correct according requirement from chapter quality assurance.



Recommendation for fastening collated nails with gas-actuated tool

Designation	Gas-actuated tool			Base material				
	GX 120-ME	GX 2	GX3		Soft concrete	Medium concrete		
X-SW 30, 60 + X-GN 39 MX								
X-SW 30, 60 +								
X-C 39 G2 MX								
X-SW 30, 60 +								
X-C 39 G3 MX					_	_		

- = recommended □ = feasible
- Tool
- Tool power level adjustment by setting tests on site (see chapter quality assurance).
 - For more details, please refer to the chapter **Accessories and consumables compatibility** in the Direct Fastening Technology Manual (DFTM).

Setting depth control Fastener stand-off h_{NVS} 7-11 mm

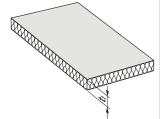
- 0
- Visible setting failures must be replaced with a new fastener, not in the same hole.
- These are abbreviated instructions which may vary by application.
- Always review/follow the instructions accompanying the product.



X-SW Soft washer - Fastening insulation to concrete

Application recommendation

Fastened material properties

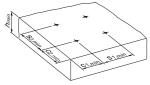


Fastened material	Insulation
Fastened material thickness $t_{\scriptscriptstyle I}$	2-30 mm



• Please consult insulation supplier for data with regard to fastener edge distance, spacing and minimum number of fasteners per m².

Base material properties and fastener positioning in base material



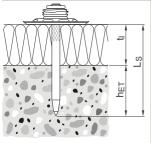
Base material	Concrete
Base material thickness h _{min}	80 mm
Edge distance c _{1,min} , c _{2,min}	70 mm
Fastener spacing s _{1,min} , s _{2,min}	100 mm

Base material properties



• For more details, please refer to the chapter **Fastener selection guide** in the Direct Fastening Technology Manual (DFTM).

Fastener shank length recommendation



For standard fastening:

$$L_s = h_{ET} + t_I$$



Performance data

Recommended resistance under tension and shear load

Designation	Tension load N _{rec}	Shear load V _{rec}
		▼ V _{rec}
	Soft/medium concrete	Soft/medium concrete
X-SW + X-C	0.30 kN	0.30 kN
X-SW 30-C	0.30 kN	0.30 kN
X-SW 60-C	0.30 kN	0.30 kN



- Redundancy of fastening points is required.
- Minimum number of fastening points for safety relevant fastenings: ≥ 5.
- Predominantly static loading.
- Design loads valid for nail pull-out strength.
- Fastened material has to be considered separately.
- Valid for concrete C 30/37.

Stick rate estimation



Designation	Soft/medium	Tough
	concrete	concrete
X-SW + X-C	_	_
X-SW 30-C	_	_
X-SW 60-C	_	_



- The stick rate indicates the percentage of nails that were driven correctly to carry a load.
- Stick rate can vary from the above values depending on job site conditions.



System recommendation

-		
-4		
	п	
-	м	

• For more details, please refer to the chapter **Accessories and consumables compatibility** in the Direct Fastening Technology Manual (DFTM).

System recommendation for fastening collated nails with powder-actuated tool

Designation	Powder-actuated tool			Base material				
	DX 6 MX	DX 5 MX	DX 460 MX		Soft concrete	Medium concrete		
X-SW 30 + X-C 37 MX								
X-SW 60 + X-C 37 MX								

■ = recommended	□ =	feasible
-----------------	-----	----------

System recommendation for fastening single nails with powder-actuated tools

Designation	Powde	er-actuat	ted tool		Base r	naterial	
	DX 6 F8	DX 5 F8	DX 460 F8	DX 2	Soft concrete	Medium concrete	
X-SW 30 MX + X-C 37 F8							
X-SW 60 MX + X-C 37 F8							
X-SW 30-C 37							
X-SW 30-C 47							
X-SW 30-C 62							
X-SW 60-C 37							
X-SW 60-C 47							
X-SW 60-C 62							

^{■ =} recommended □ = feasible



Cartridge recommendation						
Base material	Cartridge color (tool power level)					
	Tool type:	Tool type:				
	DX 6 MX	DX 5 MX, DX 460 MX				
	DX 6 F8	DX 5 F8, DX 460 F8, DX 2				
	Cartridge type: 6.8/11 M	Cartridge type: 6.8/11 M				
Soft/medium concrete	titanium ■ (2-6)	yellow <mark></mark> , red ■				
Tough concrete	titanium ■ (2-6)	yellow <mark></mark> , red ■				



- Tool power level adjustment by setting tests on site.
- Start tool energy selection with lowest recommended tool power level.
- Correct according requirement from chapter quality assurance.

Quality assurance Setting depth control



- Visible setting failures must be replaced with a new fastener, not in the same hole.
- These are abbreviated instructions which may vary by application.
- Always review/follow the instructions accompanying the product.